HORIZONTAL DINING CHAIR W/ARMS

INSTRUCTIONS





CHAIR PARTS

- LEFT LEG ASSEMBLY
- RIGHT LEG ASSEMBLY
- SEAT ASSEMBLY
- LOWER FRAME
- (4) BACK SLATS

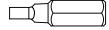
SUGGESTED TOOLS

- RUBBER MALLET
- PHILLIPS HEAD SCREWDRIVER
- DRILL

HARDWARE PACK

Hardware Pack Weight: 4.2 oz.



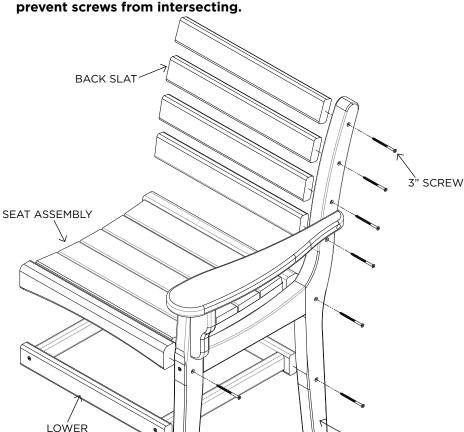


(1) SQUARE-HEAD BIT

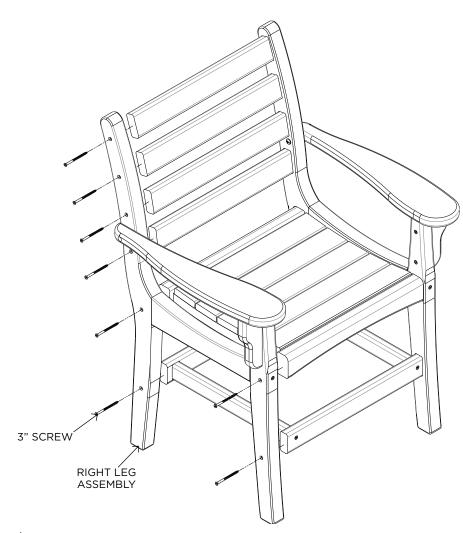
FRAME

STEP 1. Use (8) 3" screws to attach the Seat Assembly, Lower Frame, and the (4) Back Slats to the Left Leg Assembly.

NOTE: Make sure Lower Frame screws are towards the seat to



STEP 2. Use (8) 3" screws to attach the Right Leg Assembly to the Seat Assembly, Lower Frame, and (4) Back Slats.



Congratulations on purchasing this Durawood Horizontal Dining Chair or Horizontal Dining Chair w/Arms. QUESTIONS REGARDING THIS PRODUCT? Call our customer service team, 252-758-0641.

RESIDENTIAL WARRANTY - This quality product includes a LIMITED LIFETIME WARRANTY for RESIDENTIAL CUSTOMERS. In the unlikely event any splintering, rotting, cracking, peeling, or chipping should ever occur, The Hammock Source will supply replacement parts or replace the furniture, at no charge to you. This does not include negligence, improper use, animal damage or damage caused by natural disasters. When using around fire, keep furniture at a minimum distance of 30 inches from the heat source. Prevent prolonged exposure to chlorinated water. Note that an original sales receipt must accompany any returned product, along with a Return Authorization Number from Hammock Source customer service; call toll-free at 252-758-0641.

CONTRACTOR WARRANTY - CONTRACTORS receive a LIMITED 7-YEAR WARRANTY. Follow the same steps outlined above.



LEFT LEG ASSEMBLY