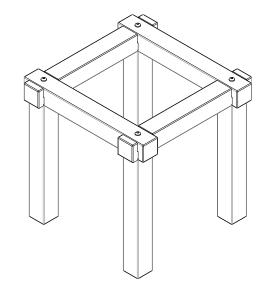
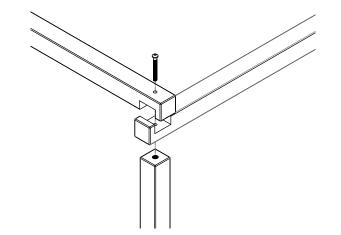
DOG BOWL



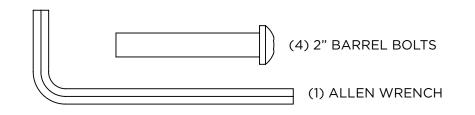
ASSEMBLY

STEP 1: Position rails as shown, they are reversible with no specific top/bottom.

Use 2" Barrel Bolt and Allen wrench to attach leg, **make sure legs** are square with frame, do not fully tighten until all bolts are in.



HARDWARE PACK



CHAIR PARTS

(4) FRAME RAILS(4) LEGS

Congratulations on purchasing this Dog Bowl. QUESTIONS REGARDING THIS PRODUCT? Call our customer service team, 1-888-235-9763.

WARRANTY & RETURNS - Products from our **Pawley's Island Pet Collection** are guaranteed free of defects in workmanship and materials for up to one year from the date of purchase. An original sales receipt must accompany any returned product, along with a Return Authorization Number from Pawley's Island Hammocks; call (252) 758-0641.

Maintenance - Periodically check bolts after assembly and re-tighten when necessary.

